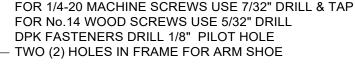
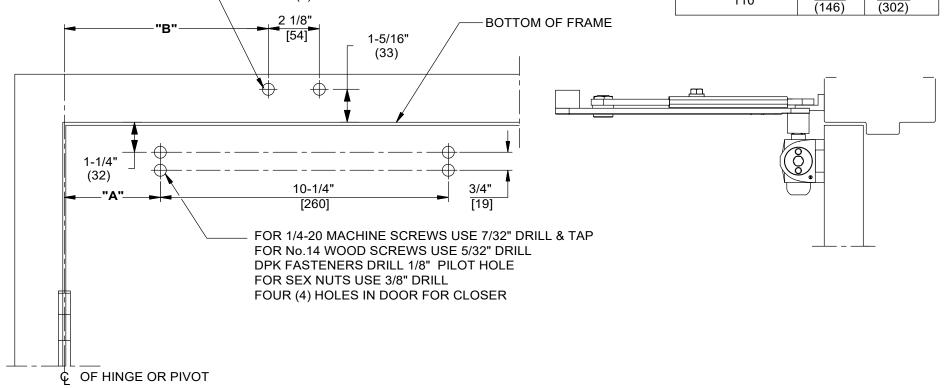
## NOTES:

- 1. DO NOT SCALE DRAWING.
- 2. DIMENSIONS ARE IN INCHES/(MM).
- 3. RIGHT HAND DOOR SHOWN.
- 4. CAUTION: SEX NUTS ARE REQUIRED FOR ATTACHMENT OF COMPONENTS TO UNREINFORCED DOORS AND TO WOOD OR PLASTIC FACED COMPOSITE TYPE FIRE DOORS, UNLESS AN ALTERNATIVE METHOD IS IDENTIFIED IN THE INDIVIDUAL DOOR MANUFACTURER'S LISTINGS.
- 5. OPTIONAL DPK FASTENERS (DPK86) FOR STEEL DOOR & FRAME ONLY.

DEGREE OF DIM. "A" DIM. "B" **DEAD STOP** CLOSER ARM SHOE 13-7/8 8-1/8 85° (206)(352)7-1/2 13-1/2 90° (191)(343)6-11/16 13-1/4 95° (170)(337)12-5/8 6-5/8 100° (168)(321)12-1/4 6-1/8 105° (156)(311)11-7/8 5-3/4 110° (146)(302)





DOOR CLOSER MODELS: 7400 IS, ISH REGULAR INSTALLATION (PULL SIDE MOUNT) INTEGRA STOP ARM



Always consult dormakaba's web site for latest template at www.dormakaba.us or call 1-800-523-8483.

## NOTES:

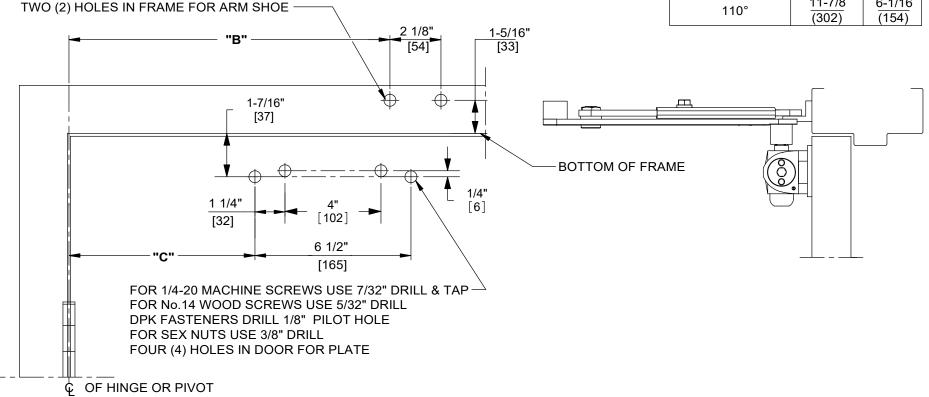
- 1. DO NOT SCALE DRAWING.
- 2. DIMENSIONS ARE IN INCHES/(MM).
- 3. RIGHT HAND DOOR SHOWN.
- 4. CAUTION: SEX NUTS ARE REQUIRED FOR ATTACHMENT OF COMPONENTS TO UNREINFORCED DOORS AND TO WOOD OR PLASTIC FACED COMPOSITE TYPE FIRE DOORS, UNLESS AN ALTERNATIVE METHOD IS IDENTIFIED IN THE INDIVIDUAL DOOR MANUFACTURER'S LISTINGS.
- 5. OPTIONAL DPK FASTENERS (DPK86) FOR STEEL DOOR & FRAME ONLY.

FOR 1/4-20 MACHINE SCREWS USE 7/32" DRILL & TAP

FOR No.14 WOOD SCREWS USE 5/32" DRILL

DPK FASTENERS DRILL 1/8" PILOT HOLE

DEGREE OF DIM. "B" DIM. "C" DEAD STOP ARM SHOE PLATE 13-7/8 8-1/2 85° (352)(216)13-1/2 7-13/16 90° (343)(198)13-1/4 95° (337)(178)12-5/8 6-15/16 100° (321)(176)12-1/4 6-1/2 105°  $\overline{(311)}$ (165)11-7/8 6-1/16 110° (302)(154)



DOOR CLOSER MODELS: 7400 IS, ISH REGULAR INSTALLATION (PULL SIDE MOUNT) DEAD STOP ARM WITH PLATES BP74, BP86, BP86FC

